

Genesis Speakers and Strobes

Genesis G4 Series



Overview

The Genesis line of life safety and mass notification/emergency communications (ECS/MNS) signals are the smallest, most compact audible-visible emergency signaling devices in the world. Protruding no more than one inch from the wall, Genesis speakers and speaker-strobes blend with any decor.

Life safety appliances feature textured housings in architecturally neutral white or traditional life safety red.

ECS/MNS appliances offer emergency signaling with clear or amber lenses, white housings, and optional ALERT housing labels. They are ideal for applications that require differentiation between life safety and mass notification signals.

Thanks to patented breakthrough technology, Genesis strobes do not require bulky specular reflectors. Instead, an exclusive design channels and conditions light to produce a highly controllable distribution pattern.

Speaker-strobes feature selectable candela output with a conveniently-located switch on the bottom of the device. The candela setting remains clearly visible even after final installation.

All Genesis speakers include a DC blocking capacitor to allow electrical supervision of the audio distribution circuit. The speaker with its sealed back construction provides extra durability and improved audibility.

Standard Features

Unique low-profile design

- The most compact UL/ULC listed speaker-strobe available
- Ultra-slim, protrudes a mere one inch from the wall
- Attractive appearance, no visible mounting screws

Field configurable – no need to remove the device!

- ¼, ½, 1, or 2 watt operation and selectable candela output with convenient switches that remain visible even after the unit is installed

ECS/MNS models available

Unparalleled performance

- loud 90 dBA output ensures clear, crisp audio
- Exclusive FullLight strobe technology produces the industry's most even light distribution
- Precision timing electronics meet tough new synchronizing standards for strobes when used with compatibile modules
- Optional field-configurable temporal strobe output
- 25 Vrms and 70 Vrms models available, all supplied with a DC blocking capacitor for audio circuit supervision

Easy to install

- Fits all standard 4" square electrical boxes with plenty of room behind the signal for extra wire - no extension ring or trim plate needed
- #18 #12 AWG terminals ideal for long runs or using existing wiring

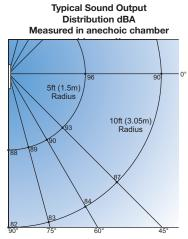
DATA SHEET 85001-0549 Page 1 of 4

Speaker Application

The suggested sound pressure level for each signaling zone used with alert or alarm signals is a minimum of 15 dB above the average ambient sound level or 5 dB above the maximum sound

level having a duration of at least 60 seconds, whichever is greater. This is measured 5 feet (1.5 m) above the floor.

Doubling the distance from the signal to the ear will theoretically cause a 6dB reduction in the received sound pressure level. The actual effect depends on the acoustic properties of materials in the space. Doubling the power output of a device (e.g.: a speaker from 1W to 2W) will increase the sound pressure level by 3dBA.

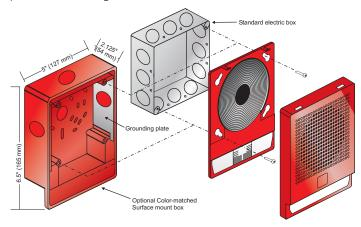


Genesis Series Cone Speaker/strobe

Installation and Mounting

All models are intended for indoor wall mounted applications only. Speakers and speaker-strobes are flush mounted to a North-American 4" square electrical box, 21/8" (54 mm) deep or a European 100 mm square box. Signals may be surface mounted to a Genesis surface-mount box (see ordering information for details).

Two tabs at the top of the signal unlock the cover to facilitate mounting. The shallow depth of Genesis devices leaves room behind the signal for extra wiring. Once installed with the cover in place, no mounting screws are visible.



Edwards recommends that these speaker-strobes always be installed in accordance with the latest recognized edition of national and local codes. Refer to installation sheet for mounting height information.

WARNING: These devices will not operate without electrical power. As fires frequently cause power interruptions, we suggest you discuss further safeguards with your local fire protection specialist.

Strobe Application

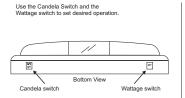
Genesis clear-lensed strobes are UL 1971-listed for use indoors as wall-mounted public-mode notification appliances for the hearing impaired. Prevailing codes require strobes to be used where ambient noise conditions exceed specified levels, where occupants use hearing protection, and in areas of public accommodation. UL 1638-listed colored-lensed strobe lights are available for ECS/MNS applications. Consult with your Authority Having Jurisdiction for details.

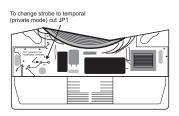
All Genesis strobes meet UL synchronization requirements (within 10 milliseconds over a two-hour period) when used with a synchronization source. Synchronization is important in order to avoid epileptic sensitivity.

Field Configuration

Genesis speakers may be set for $\frac{1}{4}$, $\frac{1}{2}$, 1, or 2 watt operation. The wattage setting is visible through a small window on the bottom of the device and is changed by simply sliding the switch until the desired setting appears in the window. The speaker does not have to be removed to change the wattage.

Genesis speaker-strobes feature selectable candela output. The output setting is visible through a small window on the bottom of the device and is changed by simply sliding the switch until the desired setting appears in the window. The speaker-strobe does not have to be removed to change the output.





Genesis speaker-strobes may also be configured for temporal flash. This battery-saving feature is intended for private mode signaling only. To set the device for temporal flash, snip the circuit board as shown in the Jumper Locations diagram above.

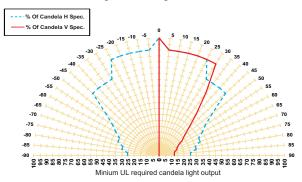
ECS/MNS Applications

Genesis ECS/MNS appliances bring the same high-performance life safety features and unobtrusive design to mass notification applications. Standard models are available with clear or amber lenses and optional ALERT housing labels, they are ideal for applications that require differentiation between life safety and mass notification alerts. Appliances with red, green or blue lenses are available. Contact Edwards Customer Service for details.



Light output

Per cent of UL rating versus angle



UL name plate maximum operating current (RMS-mA)

Cd rating	"15" or "A"	"30" or "B"	"75" or "C"	"110" or "D"
16 Vdc	96	130	239	294
16 Vfwr	120	169	329	375

Typical current, milliamps - average (RMS)

Cd rating	"15" or "A"	"30" or "B"	"75" or "C"	"110" or "D"
20 Vdc	65 (78)	93 (101)	182 (188)	238 (245)
24 Vdc	55 (65)	78 (86)	153 (159)	196 (203)
31 Vdc	45 (53)	63 (69)	120 (124)	151 (157)
20 Vfwr	56 (106)	79 (147)	147 (264)	197 (342)
24 Vfwr	50 (95)	68 (130)	121 (225)	155 (283)
27 Vfwr	44 (84)	60 (115)	107 (200)	137 (251)

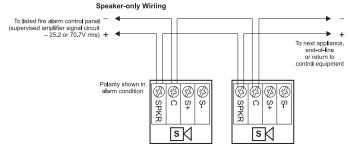
Light output switch settings for UL 1971 listed models are selectable by numeric candela value. ECS/MNS appliances are selectable by A, B, C, or D designations.

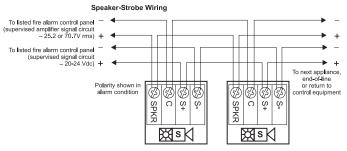
Lens Color	Rating	Switch Position A	Switch Position B	Switch Position C	Switch Position D
Amber	UL 1638	110 cd	75 cd	30 cd	15 cd
Amber	UL 1971*	88 cd	60 cd	24 cd	12 cd
Clear	UL 1971	110 cd	75 cd	30 cd	15 cd

^{*} Equivalent Rating

Wiring

Field wiring is connected to Genesis signals with terminals that accommodate #18 to #12 AWG (0.75 mm² to 2.5 mm²) wiring.





Specifications

Housing	Red or white textured UV stabilized, color impregnated engineered plastic.
Dimensions	Height: 6.5" (165 mm). Width: 5" (127 mm). Depth to wall: 1" (25 mm).
Mounting	Flush: North-American 4" square box, 2 1/8" (54 mm) deep.
(indoor wall mount only)	Surface: model G4B (white) or G4RB (red) surface mount box.
Wire Connections	Screw terminals: separate polarized inputs for speaker and strobe, #18 to #12 AWG (0.75 mm² to 2.5 mm²) wire
	size
Operating environment	32-120° F (0-49° C) ambient temperature; 0-93% relative humidity.
A I '- I'	UL 1971, UL 1638, UL 1480, ULC S526, ULC S541, CSFM, MEA (FM pending)
Agency Listings	(All models comply with ADA Code of Federal Regulation Chapter 28 Part 36 Final Rule.)

Speakers	
Input/Operating Volts	25 VRMS or 70 VRMS. See ordering information.
Speaker Taps/Output*	2 W = 89 dBA; 1 W = 86 dBA; ½ W = 83 dBA; ¼ W = 80 dBA
Speaker Cone	Speaker frequency response: 250 to 5,000 Hz.
Speaker Cone	Optimized for voice intelligibility. 4-inch (102mm) mylar cone, sealed back construction.

Strobes	
	UL 1971, ULC S526: selectable 15 cd, 30 cd, 75 cd, or 110 cd output
Clear Strobe Output Rating	UL 1971: 15 cd (fixed 15/75 cd models)
	UL 1638, ULCS526: 75 cd (fixed 15/75 cd models)
Amber Strobe Output Rating	UL 1638: 13 (D), 26 (C), 65 (B), 95 (A)
Strobe Operating Voltage	16 - 33 Vdc Regulated, 16-33 V Full wave rectified (UL Voltage Designations "Regulated 24" and "24 fwr")
Strobe Flash Rate	One flash per second.
	All strobes: one flash per second (fps) within 200 milliseconds over 30 minutes on common circuit.
Strobe Flash Synchronization	All strobes: Synchronization source required to comply with UL 1971 synchronization standard.
	Temporal setting (private mode only): synchronized to temporal output on the same circuit.
Cynobronization Courses	SIGA-CC1S, SIGA-MCC1S, SIGA-CC2A, SIGA-MCC2A, G1M-RM
Synchronization Sources	BPS6A, BPS10A, APS6A, APS10A, iO64, iO500, Fireshield Plus 3, 5 and 10 zone.
Strobe Lens Material	Polycarbonate

^{*} Measured in reverberant room using 400-4,000 Hz band limited pink noise per UL 1480.



Detection & alarm since 1872

U.S. T 888 378 2329 F 866 503 3996

Canada Chubb Edwards T 519 376 2430 F 519 376 7258

Southeast Asia T: +65 6391 9300 F: +65 6391 9306

India

T: +91 80 4344 2000 F: +91 80 4344 2050

Australia T +61 3 9239 1200 F +61 3 9239 1299

Europe T +32 2 725 11 20 F +32 2 721 86 13

Latin America T 305 593 4301 F 305 593 4300

utcfireandsecurity.com

© 2010 UTC Fire & Security. All rights reserved.

Ordering Information

Light output switch settings for UL 1971 listed models are selectable by numeric candela value. ECS/MNS appliances are selectable by A, B, C, or D designations. All speaker-strobes include field-selectable $\frac{1}{2}$, $\frac{1}{2}$, 1, or 2 watt taps

Model	Housing	Marking	Lens	Strobe	Speaker	Ship Wt.
Life safety Appliances (c/w running man icon screen printed on housing)						
G4-S2	White	None		-		
G4R-S2	Red	None				
G4F-S2	White	FIRE		Selectable 15, 30, 75, or 110 cd	25 Volt	
G4RF-S2	Red	FIRE				
G4-S2VM	White	None			25 VOIL	
G4R-S2VM	Red	None				
G4F-S2VM	White	FIRE				
G4RF-S2VM	Red	FIRE				
G4-S7	White	None	Clear			1.5 lbs.
G4R-S7	Red	None	Olcai			(0.68 kg)
G4F-S7	White	FIRE		Selectable		
G4RF-S7	Red	FIRE		15, 30, 75, or		
G4-S7VM	White	None		110 cd	70 Volt	
G4R-S7VM	Red	None		110 00	70 VOIL	
G4F-S7VM	White	FIRE				
G4RF-S7VM	Red	FIRE				
G4F-S7V1575	White	FIRE		15/75 cd ¹		
G4RF-S7V1575	Red	FIRE		10,70 00		
ECS/MNS Appli	ances (no r	unning ma	n icon or	n housing)		
G4WA-S2VMA		Alert	Amber			
G4WA-S2VMC		Alert	Clear	Selectable		_ 1.5 lbs. (0.68 kg)
G4WN-S2VMA		None	Amber	A, B, C or D	25 Volt	
G4WN-S2VMC		None	Clear	Speaker only		
G4WA-S2		Alert	None			
G4WN-S2	White	None	None			
G4WA-S7VMA	vvriite	Alert	Amber	Selectable A, B, C or D	70 Volt	
G4WA-S7VMC		Alert	Clear			
G4WN-S7VMA		None	Amber			
G4WN-S7VMC		None	Clear		/ U VOIL	
G4WA-S7		Alert	None	Speaker only		
G4WN-S7		None	None	Speaker Orlly		

Accessories

G1M-RM	Synchronization Output Module (1-gang)	0.2 (0.1)
SIGA-CC1S	Intelligent Synchronization Output Module (2-gang)	0.5 (0.23)
SIGA-MCC1S	Synchronization Output Module (Plug-in UIO)	0.18 (0.08)
G4B	Surface mount box, white	0.7 (0.32)
G4RB	Surface mount box, red	0.7 (0.32)